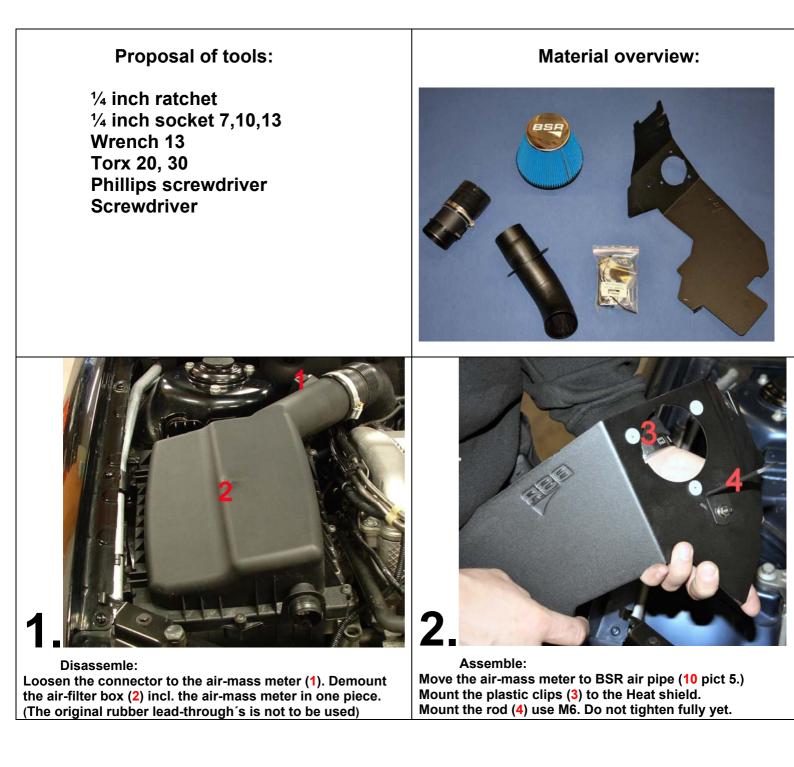



Mounting instructions OptiFlow Saab 9-3 SS/SC 4 cyl.








Mount the heat shield in the original holdings (5) and (6 pic 4.) Use M8 screw, nut and washer. First fasten the shield to the lower holding (5). Do not tighten fully yet.



Mount the air pipe to the heat shield. (With the flang 8 on the outside of the shield as picture shows.) Use screw (3psc)

Mount the air-mass meter. Tighten the hose clamps (9). Attach the connector to the air-mass meter (10).



Now fasten the shield in the rear holdings (6) Use 1 rubber washer and 2 steel washer to each holding. Make sure the shield is correctly fitted, then tighten all the loose screws.

Mount the plastic covers as picture shows (7).



Mount the air filter and tighten the hose clamp.

NOTE for Aero model´s; Mount the small filter with the tie wrap.